Screening Questions ^ Screening Questions Sports Selection **Participants** Head Coaching Staff > Assistant Coaching Staff Student Aid Recruiting Expenses > Operating Expenses > Total Expenses **Total Revenues** Summary Supplemental Info error message

Screening Questions

screen instructions

Please answer these questions carefully as your responses will determine which subsequent data entry screens are appropriate for your institution.

- 1. How will you report Operating (Game-day) Expenses?
 - By Team Per Participant
- 2. Select the type of varsity sports teams at your institution.
 - Men's Teams
 - ✓ Women's Teams
 - ☐ Coed Teams
- 3. Do any of your teams have assistant coaches?
 - Yes
 - Men's Teams
 - Women's Teams
 - ☐ Coed Teams
 - O No

If you save the data on this screen, then return to the screen to make changes, note the following:

- If you select an additional type of team remember to include associated data for that type of team on subsequent screens;
- 2) If you delete a type of team but have already entered associated data on other screens, all associated data for that type of team will be deleted from subsequent screens. However, because the survey system has to recalculate the totals, you must re-save every screen.

? Help

Survey Navigation

SAVE

NEXT

Screening Questions Sports Selection Sports Selection M W Participants Head Coaching Staff Assistant Coaching Staff Student Aid Recruiting Expenses Operating Expenses Total Expenses Total Revenues Summary Supplemental Info

Sports Selection - Men's and Women's Teams

screen instructions

| Sport | Men's | Women's | sSport | Men's | Women's |
|---|--------------|--------------|---|----------|----------|
| Archery | | | Badminton | | |
| Baseball | ~ | | Basketball | ~ | ✓ |
| Beach Volleyball | | \checkmark | Bowling | | |
| Cross Country | ~ | ~ | Diving | | |
| Equestrian | | | Fencing | | |
| Field Hockey | | | Football | ~ | |
| Golf | ~ | ~ | Gymnastics | | |
| Ice Hockey | | | Lacrosse | | |
| Rifle | | | Rodeo | | |
| Rowing | | | Sailing | | |
| Skiing | | | Soccer | ~ | |
| Softball | | ~ | Squash | | |
| Swimming | > | ✓ | Swimming and Diving (combined) | | |
| Synchronized Swimming | | | Table Tennis | | |
| Team Handball | | | Tennis | ~ | ✓ |
| Track and Field (Indoor) | ✓ | ✓ | Track and Field (Outdoor) | ✓ | |
| Track and Field and Cross Country (combined) | | | Volleyball | ✓ | |
| Water Polo | \checkmark | \checkmark | Weight Lifting | ~ | ✓ |
| Wrestling | | | Other Varsity Sports (Specify sports in the caveat box.)* | | |
| | | | | | |

Caveat (Specify Other Varsity Sports):

*Use the caveat to list the "Other Varsity Sports" if you checked the box above. You should only include intercollegiate varsity sports in your EADA disclosures.
*The caveat on this screen is for internal use and does not appear on the EADA Dissemination Website (public site). If you want information to appear on the public site, enter it on the Athletic Participation screen.

| Cheer, Dance, and Stunt | | |
|-------------------------|--|--|
| | | |

If you save the data on this screen, then return to the screen to make changes, note the following:

- If you select an additional team remember to include associated data for that sport on subsequent screens;
- If you delete a sport but have already entered associated data on other screens, all associated data for that sport will be deleted from subsequent screens. However, because the survey system has to recalculate the totals, you must re-save every screen.

HelpSurvey Navigation

PREVIOUS

SAVE

NEXT

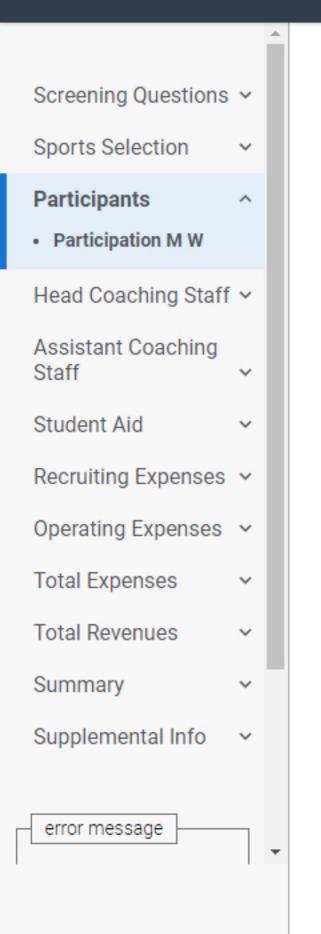
Basketball

Football

Softball

Volleyball

Beach Volleyball



Athletics Participation -Jon's and Women's

| wens and womens | | | | |
|--|-------------------|-------|-------------|---------------------|
| Teams | | X | worksheets | screen instructions |
| Enter the number of participants as of the day | of the first sche | duled | d contest. | |
| Varsity Teams | Men's Teams | Wo | men's Teams | |
| Baseball | | | | |

55

22

155

25

15

10

22

30

30

10

10

20 Cross Country 10 10

Golf 20 10

Soccer 35 30

Swimming 15 10

Tennis 13

Track and Field (Indoor) 15 15

Track and Field (Outdoor) 15 15

Water Polo

Weight Lifting

Total Participants Men's and Women's 405 219 Teams

Unduplicated Count of Participants 393 207 (This is a head count. If an individual participates on more than one team, count

CAVEAT

*For each men's or women's team that includes opposite sex participants, specify the number of male and the number of female students on that team in this caveat box. This does not apply for coed teams.

*If you selected Other Sports, specify which team(s) are included.

*Additionally, provide any other clarifying information here.

that individual only once on this line.)

If you save the data on this screen, then return to the screen to make changes, please note you must re-save every screen because the survey system has to recalculate the totals.

Help Survey Navigation **PREVIOUS**

SAVE

NEXT

Screening Questions >

Sports Selection

Participants

Head Coaching Staff ^

- · Head Coaches M. **Teams**
- Head Coaches W. Teams
- Head Coaches' Salaries M W

Assistant Coaching Staff

Student Aid

Recruiting Expenses >

Operating Expenses ~

Total Revenues

Total Expenses

Summary

Cupalamental Info

Head Coaches - Men's Teams

screen instructions

For each men's team, indicate whether the head coach is male or female, was assigned to the team on a full-time or part-time basis, and whether the coach was employed by the institution on a full-time basis or on a part-time or volunteer basis, by entering a 1 in the appropriate field.

The Swimming and Diving (combined) fields allow up to 2 head coaches. The Track and Field and Cross Country (combined) fields allow up to 3.

Male Head Coaches Female Head Coaches Varsity AssignedAssigned Full-Part-AssignedAssigned Full-Part-Teams to to Time Time to to Time Time Team Team Institution Team Team Institution Total Employee Employee Employee Employee Head on a on a on a on a Full-Part-Full-Partor Coaches or Volunteer Time Volunteer Time Time Time Basis Basis Basis Basis Baseball Basketball Cross Country Football Golf Soccer Swimming Tennis 1 1 1 Track and Field (Indoor) Track and Field (Outdoor) Volleyball Water Polo Weight Lifting Coaching 5 7 5 7 0 1 0 13 Position Totals CAVEAT

Help

Survey Navigation

PREVIOUS

RESET

SAVE

NEXT

| Screening Questions | ~ | |
|--|----------|--|
| Sports Selection | ~ | |
| Participants | ~ | |
| Head Coaching Staff | ^ | |
| Head Coaches M. Teams | | |
| Head Coaches W. Teams | | |
| Head Coaches' Salari M W | es | |
| Assistant Coaching Staff | ~ | |
| Student Aid | ~ | |
| Recruiting Expenses | ~ | |
| Operating Expenses | ~ | |
| Total Expenses | ~ | |

Total Revenues

Summary

Head Coaches - Women's Teams

screen instructions

For each women's team, indicate whether the head coach is male or female, was assigned to the team on a full-time or part-time basis, and whether the coach was employed by the institution on a full-time basis or on a part-time or volunteer basis, by entering a 1 in the appropriate field.

The Swimming and Diving (combined) fields allow up to 2 head coaches. The

The Swimming and Diving (combined) fields allow up to 2 head coaches. The Track and Field and Cross Country (combined) fields allow up to 3.

Male Head Coaches Female Head Coaches AssignedAssigned Full-Varsity AssignedAssigned Full-Part-Part-Teams to to Time Time to to Time Time Team Team Institution Team Team Institution Total Employee Employee Employee Employee Head on a on a on a on a Full-Part-Full-Partor Coaches or Volunteer Time Volunteer Time Time Time Basis Basis Basis Basis Basketball Beach Volleyball Cross Country Golf Soccer Softball Swimming Tennis 1 1 Track and Field (Indoor) Track and Field (Outdoor) Volleyball Water Polo Weight 1 1 Lifting Coaching 3 3 13 Position Totals CAVEAT

PREVIOUS

SAVE

NEXT

Screening Questions Sports Selection Participants Head Coaching Staff Head Coaches M. Teams Head Coaches W. Teams Head Coaches' Salaries M W Assistant Coaching Staff Student Aid Recruiting Expenses

Operating Expenses >

Total Expenses

Total Revenues

Cupalamental Info

Summary

Head Coaches' Salaries -Men's and Women's Teams

worksheets 🚨 screen instructions

Enter only salaries and bonuses that your institution pays head coaches as compensation for coaching. Do not include benefits on this screen. Do not include volunteer coaches in calculating the average salary and the Full-Time Equivalent (FTE) Total.

For help calculating the FTE total click on the Instructions link on this screen.

| Men's Teams | Women's Teams | |
|----------------|------------------------------|---|
| 45,143 | 40,303 | |
| 13 | 13 | |
| 0 | 0 | |
| 73,358 | 65,492 | |
| 8.00 | 8.00 | |
| | | |
| | | |
| | | |
| | Teams 45,143 13 0 73,358 | Teams Teams 45,143 40,303 13 13 0 0 73,358 65,492 |





PREVIOUS

SAVE

NEXT

Screening Questions > Sports Selection Participants Head Coaching Staff > **Assistant Coaching** Staff Assistant Coaches M. **Teams** Assistant Coaches W. Teams Assistant Coaches' Salaries M W

Student Aid

Total Expenses

Total Revenues

Summary

Recruiting Expenses >

Operating Expenses >

Assistant Coaches - Men's Teams Screen instructions

For each men's team, indicate whether the assistant coach is male or female, was assigned to the team on a full-time or part-time basis, and whether the coach was employed by the institution on a full-time basis or on a part-time or volunteer basis, by entering a 1 in the appropriate field.

| | Male Assistant Coaches | Female Assistant Coaches | |
|---------------------------------|---|--|-------------------------------|
| Varsity Teams | AssignedAssigned Full- Part- to to Time Time Team Team InstitutionInstitution on a on a EmployeeEmployee Full- Part- or Time Time Volunteer Basis Basis | AssignedAssigned Full- Part- to to Time Time Team Team InstitutionInstitution on a on a EmployeEmployee Full- Part- or Time Time Volunteer Basis Basis | Total Assistant Coaches |
| Baseball | 1 3 1 3 | | 4 |
| Basketball | 1 1 1 1 | | 2 |
| Cross Country | 2 2 | | 2 |
| Football | 4 8 4 8 | | 12 |
| Golf | 1 1 | | 1 |
| Soccer | 1 1 1 | | 2 |
| Swimming | | | 0 |
| Tennis | 1 1 | | 1 |
| Track and Field,Indoor | 2 2 | | 2 |
| Track and Field (Outdoor) | 2 2 | | 2 |
| Volleyball | 1 1 1 | | 2 |
| Water Polo | 1 1 | | 1 |
| Weight Lifting | | | 0 |
| Coaching Position Totals | 9 22 9 22 | 0 0 0 | 31 |
| CAVEAT | | | |
| | | | |





PREVIOUS

SAVE

NEXT

Screening Questions > Sports Selection Participants Head Coaching Staff > **Assistant Coaching** Staff Assistant Coaches M. Teams Assistant Coaches W. Teams · Assistant Coaches' Salaries M W Student Aid Recruiting Expenses > Operating Expenses > **Total Expenses Total Revenues** Summary

Assistant Coaches - Women's Teams

screen instructions

For each women's team, indicate whether the assistant coach is male or female, was assigned to the team on a full-time or part-time basis, and whether the coach was employed by the institution on a full-time basis or on a part-time or volunteer basis, by entering a 1 in the appropriate field.

| | Male Assistant Coaches | Female Assistant Coaches | |
|---------------------------------|--|--------------------------|-----------------------------|
| Varsity Teams | AssignedAssigned Full- Part- to to Time Time Team Team InstitutionInstitution on a on a EmployeEmployee Full- Part- or Time Time Volunteer Basis Basis | | Tota ssistant Coaches |
| Basketball | | | 2 |
| Beach Volleyball | 1 1 | | 1 |
| Cross Country | 2 2 | | 2 |
| Golf | | | 1 |
| Soccer | 1 1 | | 2 |
| Softball | | 1 1 1 1 | 2 |
| Swimming | | | 0 |
| Tennis | | | 0 |
| Track and Field (Indoor) | 2 2 | | 2 |
| Track and Field (Outdoor) | 2 2 | | 2 |
| Volleyball | 1 1 | 1 1 | 2 |
| Water Polo | 1 1 | | 1 |
| Weight Lifting | | | 0 |
| Coaching Position Totals | 3 8 3 8 | 3 3 3 | 17 |
| CAVEAT | | | |
| | | | |
| | | | |

PREVIOUS

SAVE

NEXT

Screening Questions > Sports Selection Participants Head Coaching Staff ~ Assistant Coaching

Staff

- · Assistant Coaches M. Teams
- Assistant Coaches W. Teams
- Assistant Coaches' Salaries M W

Student Aid

Recruiting Expenses >

Operating Expenses >

Total Expenses

Total Revenues

Summary

Cupalamental Info

Assistant Coaches' Salaries - Men's and Women's Teams

worksheets instructions

Enter only salaries and bonuses that your institution pays assistant coaches as compensation for coaching. Do not include benefits on this screen.

Do not include volunteer coaches in calculating the average salary and the Full-Time Equivalent (FTE) Total.

For help calculating the FTE total click on the Instructions link on this screen.

| Men's Teams | Women's Teams | |
|----------------|--------------------|---|
| 16,903 | 17,415 | |
| 31 | 17 | |
| | | |
| 21,833 | 26,914 | |
| 24.00 | 11.00 | |
| | | |
| | 16,903 31 21,833 | Teams 16,903 17,415 31 17 21,833 26,914 |

Help

Survey Navigation

PREVIOUS

SAVE

NEXT

Screening Questions > Sports Selection **Participants** Head Coaching Staff > Assistant Coaching Staff Student Aid Student Aid M W Recruiting Expenses > Operating Expenses ~ **Total Expenses** Total Revenues Summary Supplemental Info error message

Athletically Related Student Aid - Men's and Women's Teams

worksheets 2 screen instructions

Athletically related student aid is any scholarship, grant, or other form of financial assistance, offered by an institution, the terms of which require the recipient to participate in a program of intercollegiate athletics at the institution. Other student aid, of which a student-athlete simply happens to be the recipient, is not athletically related student aid. If you do not have any aid to report, enter a 0.

| | Men's Teams | Women's Teams | Total |
|-----------------|-------------|---------------|-----------|
| Amount of Aid | 3,697,323 | 1,729,853 | 5,427,176 |
| Ratio (percent) | 68 | 32 | 100% |
| CAVEAT | | | |
| | | | |
| | | | |
| PDE // OUR | 0.11.15 | | DEGET |
| PREVIOUS | SAVE | NEX | RESET |

Screening Questions > Sports Selection **Participants** Head Coaching Staff > Assistant Coaching Staff Student Aid Recruiting Expenses ^ Recruiting Expenses M Operating Expenses ~ **Total Expenses** Total Revenues Summary Supplemental Info error message

Recruiting Expenses -Men's and Women's Teams

| worksheets | ٦,۵ | screen | instructions |
|------------|-----|---------|--------------|
| WOLKSHEELS | ·~ | SCIECII | monuctions |

Recruiting expenses are all expenses an institution incurs attributable to recruiting activities. This includes, but is not limited to, expenses for lodging, meals, telephone use, and transportation (including vehicles used for recruiting purposes) for both recruits and personnel engaged in recruiting, and other expenses for official and unofficial visits, and all other expenses related to recruiting. If you do not have any recruiting expenses to report, enter a 0.

| | Men's Teams | Women's Teams | Total |
|---------------|-------------|---------------|--------|
| Total | 32,000 | 28,000 | 60,000 |
| CAVEAT | | | |
| | | | |
| | | | |
| PREVIOUS SAVE | NEXT | RES | SET |

error message

Operating (Game-Day) Expenses - Men's and Women's Teams by Team worksheets screen instructions

Operating expenses are all expenses an institution incurs attributable to home, away, and neutral-site intercollegiate athletic contests (commonly known as "game-day expenses"), for (A) Lodging, meals, transportation, uniforms, and equipment for coaches, team members, support staff (including, but not limited to team managers and trainers), and others; and (B) Officials.

For a sport with a men's team and a women's team that have a combined budget, click here for special instructions.

Report actual numbers, not budgeted or estimated numbers. Please do not round beyond the next dollar.

Men's Teams Women's Teams Varsity Participants Operating Total Operating By Team Participants By Team Teams Expenses Expenses Operating Expenses per per Participant Participant Basketball 22 53,186 22 2,766 60,858 114,044 2,418 Football 2,163 155 335,223 335,223 Baseball 55 1,182 64,987 64,987 Beach 20 30,423 1,521 30,423 Volleyball Cross 5,104 10 510 10 377 3,771 8,875 Country Golf 10 2,504 20 1,210 24,195 25,035 49,230 Soccer 35 30 90,744 1,699 59,457 1,043 31,287 Softball 1,043 30 31,287 31,287 Swimming 15 1,456 21,840 10 34,340 1,250 12,500 Tennis 13 1,638 21,288 7 2,339 16,376 37,664 Track and 15 188 15 172 2,814 2,581 5,395 Field (Indoor) Track and 15 188 2,813 15 172 2,581 5,394 Field (Outdoor) Volleyball 1,949 25 30 48,725 2,163 64,876 113,601 Water Polo 32,133 10 53,555 15 2,142 2,142 21,422 Weight 10 10 1,390 13,900 1,517 15,170 29,070 Lifting Total 405 219 1,003,832 685,665 318,167 Operating **Expenses** Men's and Women's Teams CAVEAT

Note: This screen is for game-day expenses only.

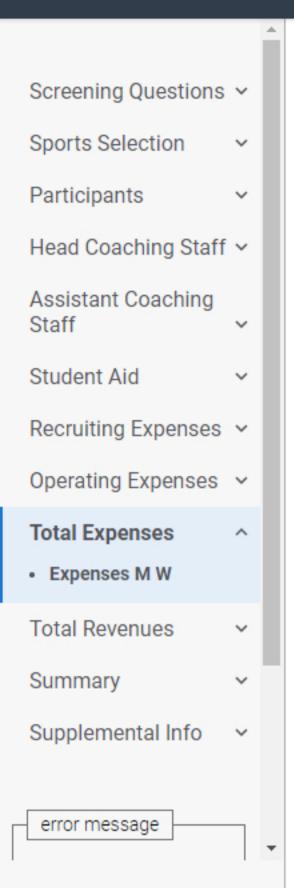
Help

Survey Navigation

PREVIOUS

SAVE

NEXT



Total Expenses - Men's and Women's Teams

worksheets 🔼 screen instructions

Enter all expenses attributable to intercollegiate athletic activities. This includes appearance guarantees and options, athletically related student aid, contract services, equipment, fundraising activities, operating expenses, promotional activities, recruiting expenses, salaries and benefits, supplies, travel, and any other expenses attributable to intercollegiate athletic activities.

Report actual numbers, not budgeted or estimated numbers. Please do not round beyond the next dollar.

| Varsity Teams | Men's Teams | Women's Teams | Total |
|---|-------------|---------------|-----------|
| Basketball | 531,476 | 514,400 | 1,045,87 |
| Football | 2,544,254 | | 2,544,254 |
| Baseball | 784,407 | | 784,40 |
| Beach Volleyball | | 245,460 | 245,460 |
| Cross Country | 56,562 | 56,562 | 113,124 |
| Golf | 496,257 | 185,696 | 681,95 |
| Soccer | 406,611 | 442,896 | 849,50 |
| Softball | | 581,635 | 581,63 |
| Swimming | 52,827 | 52,827 | 105,65 |
| Tennis | 75,772 | 55,495 | 131,26 |
| Track and Field (Indoor) | 30,480 | 30,480 | 60,96 |
| Track and Field (Outdoor) | 30,480 | 30,480 | 60,96 |
| Volleyball | 445,031 | 524,005 | 969,03 |
| Water Polo | 161,683 | 162,217 | 323,90 |
| Weight Lifting | 96,049 | 96,049 | 192,09 |
| Total Expenses of all Sports, Except Football and Basketball, Combined | 2,636,159 | 2,463,802 | 5,099,96 |
| Total Expenses Men's and Women's Teams | 5,711,889 | 2,978,202 | 8,690,09 |
| Not Allocated by Gender/Sport (Expenses not attributable to a particular sport or sports) | | | 355,24 |
| Grand Total Expenses | | | 9,045,33 |
| CAVEAT | | | |

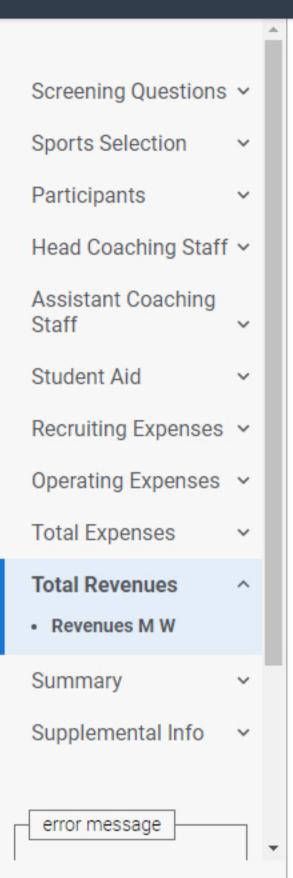




PREVIOUS

SAVE

NEXT



Total Revenues - Men's and Women's Teams

worksheets 🚨 screen instructions

Your total revenues must cover your total expenses.

Enter all revenues attributable to intercollegiate athletic activities. This includes revenues from appearance guarantees and options, an athletic conference, tournament or bowl games, concessions, contributions from alumni and others, institutional support, program advertising and sales, radio and television, royalties, signage and other sponsorships, sport camps, state or other government support, student activity fees, ticket and luxury box sales, and any other revenues attributable to intercollegiate athletic activities. Report actual numbers, not budgeted or estimated numbers. Please do not round beyond the next dollar.

| | Women's Teams | Total |
|-----------|--|---|
| 403,409 | 225,183 | 628,592 |
| 3,206,999 | | 3,206,999 |
| 1,530,394 | | 1,530,394 |
| | 293,485 | 293,485 |
| 46,957 | 46,957 | 93,914 |
| 384,199 | 213,444 | 597,643 |
| 782,273 | 580,568 | 1,362,841 |
| | 423,686 | 423,686 |
| 126,999 | 28,814 | 155,813 |
| 143,007 | 57,629 | 200,636 |
| 46,957 | 54,528 | 101,485 |
| 57,629 | 46,957 | 104,586 |
| 384,199 | 623,257 | 1,007,456 |
| 272,141 | 220,914 | 493,055 |
| 131,268 | 29,882 | 161,150 |
| 3,906,023 | 2,620,121 | 6,526,144 |
| 7,516,431 | 2,845,304 | 10,361,735 |
| | | 3,295,529 |
| | | 13,657,264 |
| | 3,206,999 1,530,394 46,957 384,199 126,999 143,007 46,957 57,629 384,199 272,141 131,268 3,906,023 7,516,431 | 3,206,999 1,530,394 293,485 46,957 46,957 384,199 213,444 782,273 580,568 423,686 126,999 28,814 143,007 57,629 46,957 54,528 57,629 46,957 384,199 623,257 272,141 220,914 131,268 29,882 3,906,023 2,620,121 7,516,431 2,845,304 |

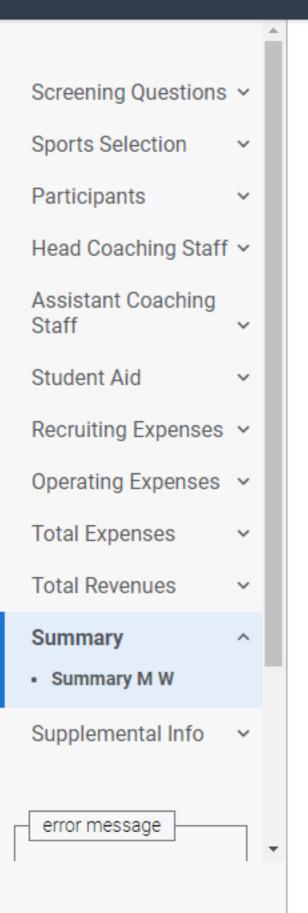
Help

Survey Navigation

PREVIOUS

SAVE

NEXT



Summary - Men's and Women's Teams

worksheets 🙎 screen instructions

Your Grand Total Revenues must be equal to or greater than your Grand Total Expenses or you will not be able to lock your survey.

| | | Men's Teams | Women's Teams | Total | |
|----|---|------------------------|------------------|-------------|--|
| 1 | Total of Head Coaches' Salaries | 586,859 | 523,939 | 1,110,798 | |
| 2 | Total of Assistant Coaches' Salaries | 523,993 | 296,055 | 820,048 | |
| 3 | Total Salaries (Lines 1+2) | 1,110,852 | 819,994 | 1,930,846 | |
| 4 | Athletically Related Student Aid | 3,697,323 | 1,729,853 | 5,427,176 | |
| 5 | Recruiting Expenses | 32,000 | 28,000 | 60,000 | |
| 6 | Operating (Game-Day) Expenses | 685,665 | 318,167 | 1,003,832 | |
| 7 | Summary of Subset Expenses (Lines 3+4+5+6) | 5,525,840 | 2,896,014 | 8,421,854 | |
| 8 | Total Expenses for Teams | 5,711,889 | 2,978,202 | 8,690,091 | |
| 9 | <u>Total Expenses for Teams Minus</u> <u>Subset Expenses (Line 8 – Line 7)</u> | 186,049 | 82,188 | 268,237 | |
| 10 | Not Allocated Expenses | | | 355,244 | |
| 11 | Grand Total Expenses (Lines 8+10) | | | 9,045,335 | |
| 12 | Total Revenues for Teams | 7,516,431 | 2,845,304 | 10,361,735 | |
| 13 | Not Allocated Revenues | | | 3,295,529 | |
| 14 | Grand Total Revenues (Lines 12+13) | | | 13,657,264 | |
| 15 | Total Revenues for Teams minus Total Expenses for Teams (Line 12-Line 8) | 1,804,542 | -132,898 | 1,671,644 | |
| 16 | Grand Total Revenues Minus Grand Total | l <u>Expenses (Lin</u> | e 14- Line | 1 4,611,929 | |

To return to a data entry screen, click on the link in the Navigation Menu. To proceed to the Supplemental Information screen, click on the link in the Navigation Menu or click on the "Next" button on this screen.



Survey Navigation

PREVIOUS

NEXT

Screening Questions > Sports Selection **Participants** Head Coaching Staff > Assistant Coaching Staff Student Aid Recruiting Expenses > Operating Expenses > **Total Expenses** Total Revenues Summary Supplemental Info Supplemental Information (optional) error message

Supplemental Information (optional)

screen instructions

This screen may be used to help the reader better understand the data you have provided, or to help a prospective student-athlete make an informed choice of an athletics program.

This information will be viewable on the EADA public website. Please do not include the names of individuals or write messages to the help desk.

To explain specific data entered on a previous screen, please use the caveat box on that screen.

PREVIOUS

SAVE

SURVEY NAVIGATION